

VISION

The Vision Series was designed for those that appreciate elegance. With modern design and a wide fire view, these stoves are suited for a variety of environments.



VISION 7



VISION 8



VISION 10







CUBEBOX (CB)

This versatile option combines the benefits of an efficient and powerful fireplace insert with the ease of installation that accompany a free standing stove. Its robust assembly and sophisticated design with multiple configuration options won't leave you indifferent.



CUBEBOX 7



CUBEBOX 8



CUBEBOX 10







CUBEBOX + STAND

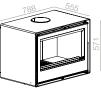
Ever imagined a freestanding stove upended on your living room wall? This modern and attractive stove is surely the one heating source that will complement the decoration.



CB7 + STAND7



CB 8 + STAND 8



CUBEBOX + RACK

This freestanding stove with an integrated log store is practical and functional, a great solution for those who want to occupy the least space.



CB7+ RACK7




CB 8 + RACK 8



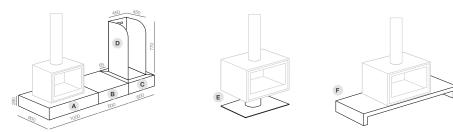
CB 10 + RACK 10





OTHER CB MODULES

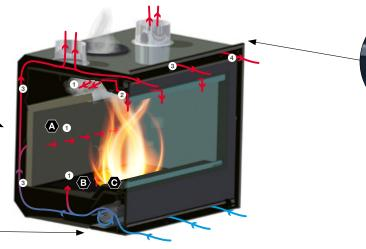
| A BASE 1 | D WOODBOX |
|----------|-----------|
| B BASE 2 | E FEET |
| C BASE 3 | F BENCH |











A · Vermiculite / Neotherm inside / B · Cast iron grate / C · Big ash draw



80% Efficiency! Very low emissions!



1 · CLEAN BURNING SYSTEM

All our stoves feature the Clean Burning System. This system injects preheated air to the combustion at the middle (terciary air) and upper part of the stove (secondary air - adjustable), in order to burn the hydrocarbons existent on smoke, reducing emissions dramatically and extending heat output.



2 · AIR CLEANING SYSTEM

This feature generates air flow on the inner side of the ceramic glass, keeping it clean longer.

3 · FULL POWER CONVECTION

Most of the heat produced by our stoves is transmitted through convection, since they have a special sealing chamber for the hot circulating air. This system accompanied by two powerful yet silent, tangential fans, increase quickly hot air diffusion into the room.



4 · AIR FLOW CONTROL

Stoves equipped with this feature allow you to direct the hot air outflow to other rooms, if the top outlets are used.



| MODELS | VISION 7 / SQUARE 7 | VISION 8 / SQUARE 8 | VISION 10 | CUBEBOX 7 / CB STAND 7 / CB RACK 7 | CUBEBOX 8 / CB STAND 8 / CB RACK 8 | CUBEBOX 10 / CB RACK 10 |
|---------------------------|---------------------|---------------------|-----------|---------------------------------------|---------------------------------------|----------------------------|
| NOMINAL POWER | 7.5 KW | 9.5 kW | 10.5 kW | 7.5 KW | 9.5 kW | 10.5 kW |
| EFFICIENCY | 80% | 80% | 80% | 80% | 80% | 80% |
| MAXIMAL POWER | 15kW | 17kW | 18kW | 15kW | 17kW | 18kW |
| AVERAGE CONSUMPTION | 2.2 Kg/h | 2.8 Kg/h | 3.2 Kg/h | 2.2 Kg/h | 2.8 Kg/h | 3.2 Kg/h |
| WEIGHT * | 103kg | 120kg | 157kg | 165 Kg / 179 Kg / 218 Kg | 195 Kg / 210 Kg / 256 Kg | 243 Kg / 320 Kg |
| CO CONCENTRATION / 13% O2 | 0.12% | 0.18% | 0.26% | 0.12% | 0.18% | 0.26% |
| CERTIFICATIONS | EN 13229 | EN 13229 | EN 13229 | EN 13240 | EN 13240 | EN 13240 |
| FLUE SIZE | ø150mm | ø180mm | ø200mm | ø150mm | ø180mm | ø200mm |

* Neotherm option: 7 (+13,2 Kg) / 8 (+18,4 Kg) / 10 (+24,2 Kg)



FRAMES of 3 or 4 sides



Frames for VISION and SQUARE. Available in steel or glass* in the following sizes:

15mm / 30mm / 50mm* / 80mm*

AGENT



info@flamebox.pt • www.flamebox.pt

FLAMEBOX • 2019/2020